

# Disclaimer

IMPORTANT: You must read the following before continuing.

The following applies to this document, the oral presentation of the information in this document by Eni S.p.A., Eni Plenitude S.p.A. società benefit, and their affiliates (collectively, the "Company") or any person on behalf of the Company, and any question-and-answer session that follows the oral presentation (collectively, the "Information"). In accessing the Information, you agree to be bound by the following terms and conditions.

The Information may not be reproduced, redistributed, published or passed on to any other person, directly or indirectly, in whole or in part, for any purpose. This document may not be removed from the premises. If this document has been received in error it must be returned immediately to the Company.

The Information is not intended for potential investors and does not constitute or form part of, and should not be construed as an offer or the solicitation of an offer to subscribe for or purchase securities of the Company, and nothing contained therein shall form the basis of or be relied on in connection with any contract or commitment whatsoever.

The Information contains forward-looking statements. Forward-looking statements give the Company's current expectations and projectives relating to its financial condition, results of operations, plans, objectives, future performance and business. Such statements, that may include statements with regard to management objectives, trends in results of operations, margins, costs, return on capital, risk management and competition are forward looking in nature. Words such as 'expects', 'anticipates', 'goals', 'projects', 'intends', 'plans' 'believes', 'seeks', 'estimates', variations of such words, and similar expressions are intended to identify such forward-looking statements. These forward-looking statements are not guarantees of future performance and are subject to risks, uncertainties, and assumptions that are difficult to predict because they relate to events and depend on circumstances that will occur in the future. Therefore, the Company's actual results may differ materially and adversely from those expressed or implied in any forward-looking statements. Factors that might cause or contribute to such differences include, but are not limited to, those discussed in the Company's Annual Reports on Form 20-F filed with the U.S. Securities and Exchange Commission (the "SEC") under the section entitled "Risk factors" and in other sections. These factors include but are not limited to: (i) fluctuations in the prices of crude oil, natural gas, oil products and chemicals; (ii) strong competition worldwide to supply energy to the industrial, commercial and residential energy markets; (iii) safety, security, environmental and other operational risks, and the costs and risks associated with the requirement to comply with related regulation, including regulation on GHG emissions; (iv) risks associated with the exploration and production of oil and natural gas, including the risk that exploration efforts may be unsuccessful and the operational risks associated with development projects; (v) uncertainties in the estimat

No representation, warranty or undertaking, express or implied, is made as to, and no reliance should be placed on, the fairness, accuracy, completeness or correctness of the Information or the opinions contained therein. The Information has not been independently verified and will not be updated. The Information, including but not limited to forward-looking statements, applies only as of the date of this document and is not intended to give any assurances as to future results. The Company expressly disclaims any obligation or undertaking to disseminate any updates or revisions to the Information, including any financial data or forward-looking statements, and will not publicly release any revisions it may make to the Information that may result from any change in the Company's expectations, any change in events, conditions or circumstances on which these forward-looking statements are based, or other events or circumstances arising after the date of this document. Market data used in the Information not attributed to a specific source are estimates of the Company and have not been independently verified.

## ENI DISTINCTIVE APPROACH

Delivering value through the transition



# PROPRIETARY AND BREAKTHROUGH TECHNOLOGIES

expanding a diversified portfolio of decarbonized products

LEADING EDGE COMPETITIVE BUILDING SCALE

## **NEW BUSINESS MODELS**

matching business growth with dedicated leadership team and capital structure

LEANER & FIT GROWTH & VALUE-ORIENTED

## STAKEHOLDER ALLIANCES

partnering and jointly contributing to an inclusive transition

OUR PEOPLE CUSTOMERS INDUSTRIES CITIZENS

## PROPRIETARY AND BREAKTHROUGH TECHNOLOGIES

CAPITAL
MARKETS DAY
18 MARCH 2022

A portfolio of technologies to meet decarbonized energy needs



# RENEWABLES & NEW ENERGIES

MAGNETIC FUSION ENERGY STORAGE WAVE ENERGY

on the path to clean and reliable energy



# DECARBONIZED SOLUTIONS

# CARBON CAPTURE UTILIZATION & STORAGE

deploying safe, easy to apply and costeffective solutions for CO2 capture, utilization and storage



# CIRCULAR & BIO PRODUCTS

ADVANCED BIOFUELS BIO-FEEDSTOCK HYDROGEN WASTE VALORIZATION

for a rapid transition to low-carbon mobility and circularity

# NEW BUSINESS MODELS

Through dedicated satellite companies


Accelerating growth and decarbonization

Deeper operational focus

Access to diversified capital markets

Tailored capital allocation

Strategic and financial flexibility



## STAKEHOLDER ALLIANCES

Leveraging a strong network of collaborations





# Our People

>30 thousand people fully engaged in the transition leveraging experience and skills



# Industrial partners

Working with long term industrial partners to help create new low carbon ecosystems



### Customers

- >10 million customer base supplied with green power and services
- >5 thousand service stations across Europe with ~1.5 million touchpoints per day



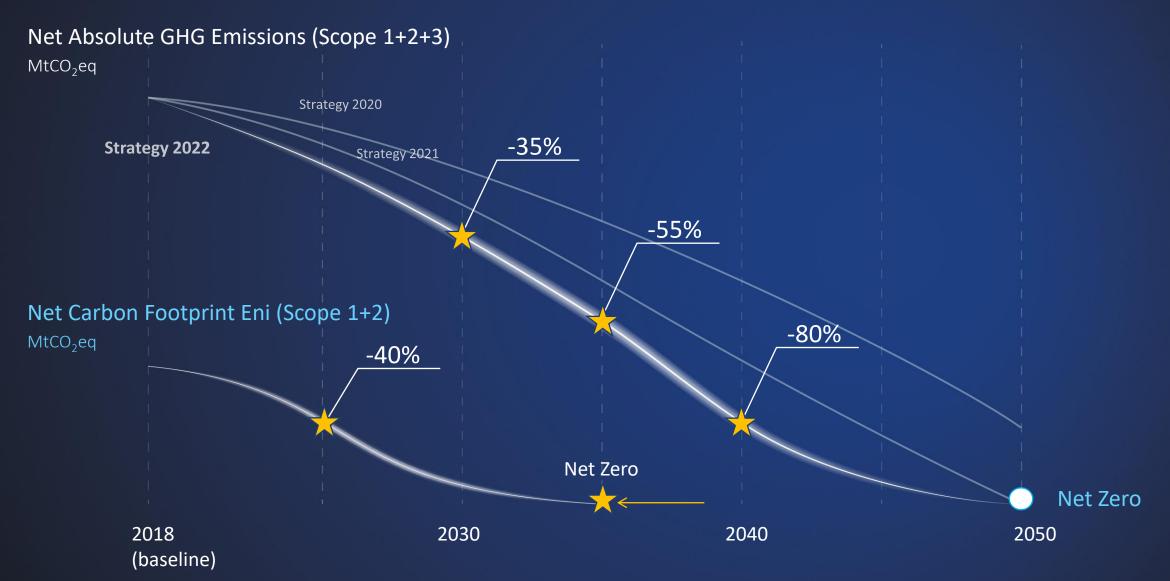
# Communities, Institutions & Citizens

Advocating and contributing to a just energy transition

## TOWARDS A NET ZERO ENERGY BUSINESS




Accelerating our GHG emission reduction targets



# NEW ENERGY SOLUTIONS



A growing and balanced new energies and services portfolio





2022-2025 STRATEGIC PLAN



# 2022-2025 NATURAL RESOURCES HIGHLIGHTS



### **DECARBONIZING AND ENHANCING OUR UPSTREAM PORTFOLIO**



## **UPSTREAM CAPEX**

€~4.5 BLN

AVERAGE 2022-2025



# UPSTREAM CASH NEUTRALITY

25 \$/BBL

AVERAGE 2022-2025



### **LNG GROWTH**

>15 MTPA in 2025 CONTRACTED VOLUMES



### -65% NET SCOPE 1+2

BY 2025 (vs 2018)

REDUCING BREAKEVEN AND CARBON FOOTPRINT

VEDOCINA DVETVEAEN VIAD CVVDOIA LOO LLIVIAL

## **INTEGRATED NATURAL GAS**

# A competitive portfolio to secure supply to key markets



#### **UPSTREAM GAS**

**~50 TCF** RESERVES & RESOURCES

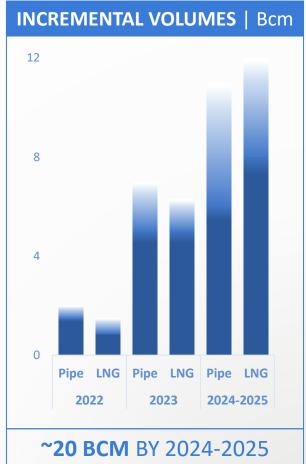
~40 TCF\* RISKED
EXPLORATION POTENTIAL

#### **GGP**

>15 MTPA LNG
CONTRACTED VOLUMES
BY 2025

€ 2.7 BLN 2022-2025 CUMULATIVE FCF





GROWING OUR INTEGRATED GAS PORTFOLIO THROUGH
FAST TRACK PROJECTS

FCF is post working capital and includes portfolio initiatives

\*Including associated liquids

# 2022-2025 ENERGY EVOLUTION HIGHLIGHTS



#### **GREEN VALUE CHAIN & SUSTAINABLE MOBILITY**



### **PLENITUDE** AT 2025

- > 6 GW RES CAPACITY
- > 11 MLN CUSTOMERS
- ~30k CHARGING POINTS



## **BIOREFINERY CAPACITY**

~2 MTPA

BY 2025



## LOW CARBON BUSINESSES

>25 % GROUP INVESTMENTS

IN 4YP



## LOW CARBON BUSINESSES

€ 2.3 BLN EBITDA

BY 2025

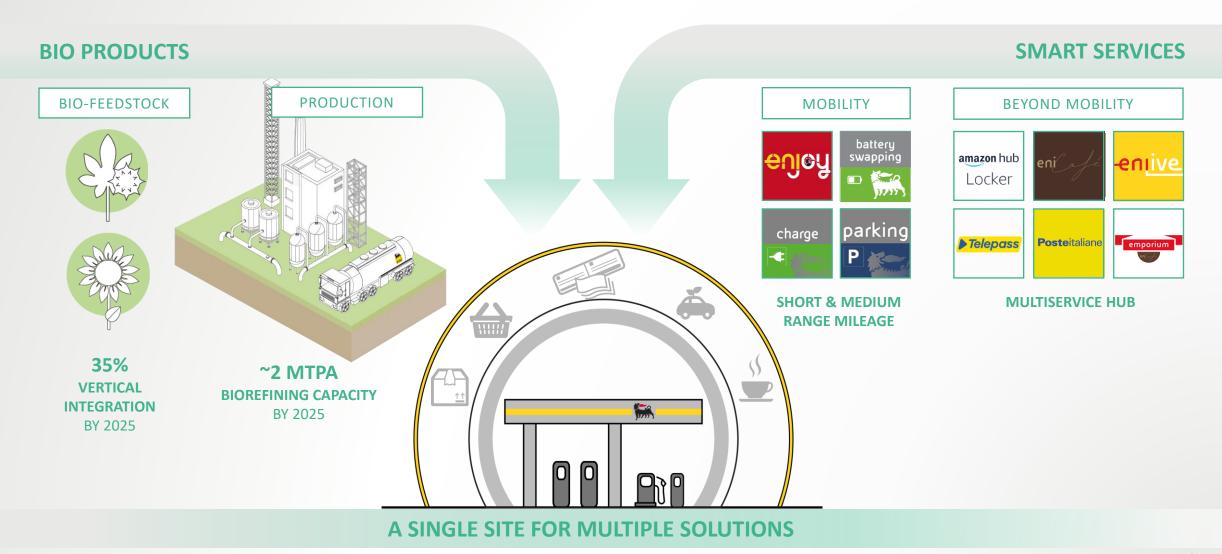
**GROWING PROFITABLE NEW ENERGY BUSINESSES** 

AVONAUMA LIVOLLIVORE MENA FINEMA L DOCUMENCES

# SUSTAINABLE MOBILITY





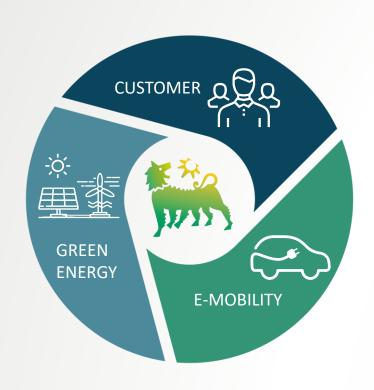


# **PLENITUDE**

# Towards upcoming IPO

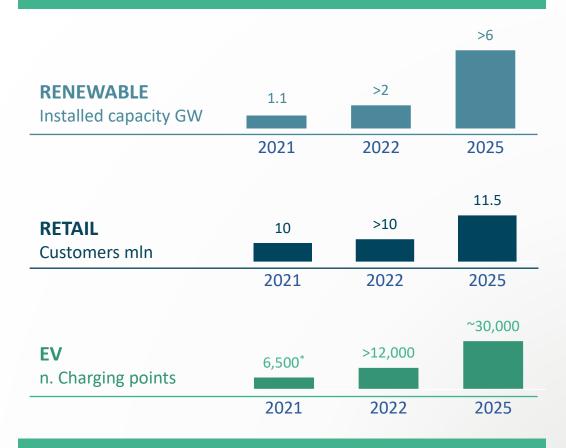


### **IPO RATIONALE**



TARGETING NET ZERO BY 2040 & BOOSTING STAKEHOLDER VALUE

### **BUSINESS DIVISION TARGETS**



EBITDA 2022 € > 0.6 BLN EBITDA 2025 € 1.4 BLN

# **FINANCIALS**

# Aligning industrial and financial strategy





## **CAPITAL DISCIPLINE**

AVG CAPEX 2022-2025

~ € 7 BLN



# SUSTAINABLE INSTRUMENTS

REACHING € >13 BLN BY 2025



# PORTFOLIO OPTIMIZATION

BUSINESS COMBINATIONS, ASSETS RATIONALIZATION SELECTIVE M&A



# STRONG BALANCE SHEET

AVG LEVERAGE 2022–2025

~10%

# **ESG LEADERSHIP CONFIRMED**



#### **ESG STRATEGY DELIVERING SOUND RESULTS**

**MSCI ESG** 

**CONFIRMED A** 

**SUSTAINALYTICS** 

**CONFIRMED LEADER** 

**ISS ESG** 

**PRIME STATUS** 

MOODY'S ESG SOLUTIONS

**CONFIRMED ADVANCED BAND** 

**CDP** 

CLIMATE CHANGE AND WATER
CONFIRMED A-

**TPI** 

**ALIGNED TO NZ 2050 SCENARIO** 

CA100+ NZ BENCHMARK

**HIGHEST # METRICS ALIGNED** 

**WBA** 

CLIMATE & ENERGY BENCHMARK
CONFIRMED FIRST\*

MIB® ESG

**INCLUDED IN 2021** 

FTSE4GOOD

CONFIRMED

#### **EMISSIONS TARGETS FURTHER UPGRADED**

-80%



**UPSTREAM FUGITIVE METHANE EMISSIONS IN 2025 VS 2014\*\*** 

### **ZERO ROUTINE FLARING**

IN 2025

-43%

**GHG EMISSION INTENSITY INDEX UPSTREAM IN 2025 VS 2014** 

### **NET ZERO CARBON FOOTPRINT**

**UPSTREAM IN 2030, ENI IN 2035** 

**NET ZERO @2050** 

